Classification	System and Application FAQ on XPAC					No.	2-016-00
Author	WeiKai	Version	1.0.0	Date	2011/3/21	Page	1/4

How to use a remote desktop tool (cerhost)

Appli	ies to:		
	Platform	OS version	XPAC utility version
	XPAC series	All versions (WinCE6)	All versions

The <u>cerdisp</u> provided by Microsoft is used to help the user to manage your WinCE device for any location. No matter where you are, the <u>cerdisp</u> provides a convenient environment on your Desktop PC that allows you to remotely control your XPAC.



Classification	System and Application FAQ on XPAC					No.	2-016-00
Author	WeiKai	Version	1.0.0	Date	2011/3/21	Page	2/4

Executing the cerdisp

(The XPAC and the PC are connected using DHCP or a static IP via the LAN network)

To use the cerdisp, perform the following steps:

From the XPAC Side

Step 1: Double click cerdisp.exe from the "\System disk\Tools\Remote Display" folder

Address \System_Disk\Tools\Re	ddress \System_Disk\Tools\Remote_Display							
Name	Size		Date Modified					
PPC		File Folder	3/30/2011 8:30 PM					
⊕ cerdisp)	10.5KB	Application	7/9/2009 4:05 AM					
(apricerdisp	53 bytes	Shortcut	7/9/2009 4:05 AM					

If the cerdisp.exe is working, it is showing icon in taskbar.



From the PC Side

Step 2: Download the cerhost to your host PC.

The "cerhost.exe" file is located at

- 1. CD:\pc_tools\Remote_Display\
- 2. ftp://ftp.icpdas.com/pub/cd/xp-8000-ce6/pc tools/remote display/ (XP-8000-CE6)

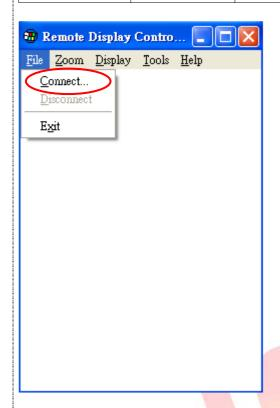
 ftp://ftp.icpdas.com/pub/cd/xpac-atom-ce6/pc tools/remote display/ (XP-8000-Atom-CE6)

Step 3: Run the cerhost.exe

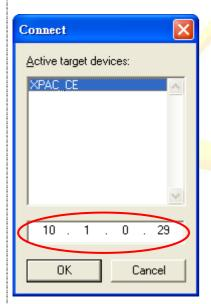


Step 4: Click the "File->Connect"

Classification	System and Application FAQ on XPAC					No.	2-016-00
Author	WeiKai	Version	1.0.0	Date	2011/3/21	Page	3/4



Step 5: it is searching XPAC and cost some time. If it is found a device will showing below picture. Please check IP address is your XPAC IP.



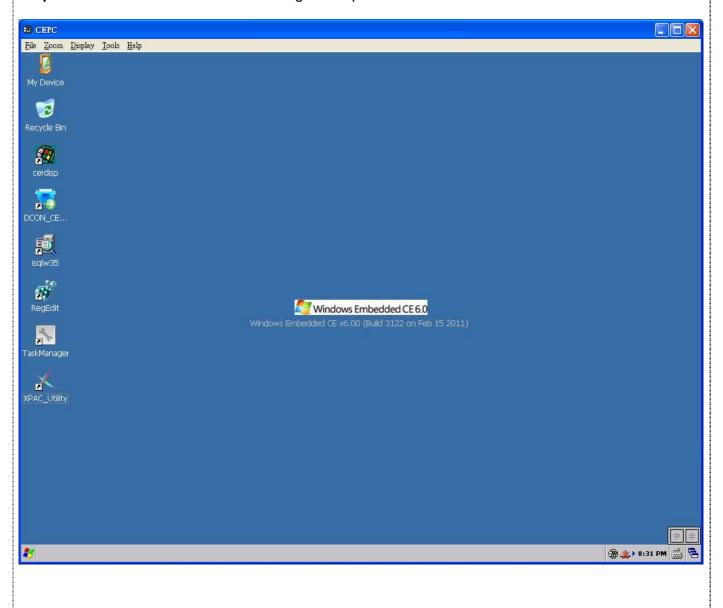
5.1. Click the "OK" button.

Step 6: It is connecting device and cost some time.

Classification	System and Application FAQ on XPAC					No.	2-016-00
Author	WeiKai	Version	1.0.0	Date	2011/3/21	Page	4/4



Step 7: If connect success. It will showing below picture.



ICP DAS Co., Ltd. Technical document