

Introduction __

The **Win-GRAF XPAC-8000-CE6** Series **(XP-8048-CE6/XP-8348-CE6/XP-8748-CE6)** is the new generation WinCE 6.0 based Win-GRAF XPAC-CE6 (Programmable Automation Controller) from ICP DAS. Each is equipped with an AMD LX800 500 MHz CPU running a Windows CE 6.0 R3 Core operating system, a variety of input/output ports (VGA, USB, Ethernet, RS-232/485), and a range of I/O slots (0/3/7) that can be used to integrate high performance parallel I/O modules (high profile I-8K Series) or serial I/O modules (high profile I-87K series).

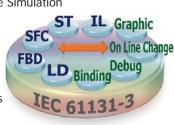
The benefits of running Windows CE 6.0 on a XPAC-CE6 device include hard real-time capability, achievable deterministic control and allowing PAC can have a PC-like window displays and operating environment. The PACs are capable of running Win-GRAF (IEC 61131-3 Standard) software to develop logic control applications, and also supporting M.S. VS 2008 software (VB .NET, C#) to develop HMI and data management applications that can exchange data with Win-GRAF applications. So the application's design is more convenient and more practical.

Win-GRAF _

Win-GRAF is a powerful, PLC-like, softlogic development software. It is installed on PC with windows 7 or 8. It supports the international PLC language standard - IEC 61131-3 - Ladder Diagram (LD), Function Block Diagram (FBD), Sequential Function Chart (SFC), Structured Text (ST), Instruction Set (IL), suitable to develop applications for the full range of Win-GRAF PACs from ICP DAS.

The features of the Win-GRAF:

- IEC 61131-3 Standard Open PLC Syntax (LD, FBD, SFC, ST, IL)
- Using ST Syntax in the FBD or LD Program
- Event Triggered Data Binding (Exchange Data between PACs)
- Online Debugging/Control/Monitoringing, Offline Simulation
- On Line Change
- Various Protocols:
 - Modbus TCP/UDP, Modbus RTU/ASCII Master
 - Modbus TCP, RTU Slave
 - DCON ...
- Plenty of Functions, Function Blocks, I/O Boards
- Redundancy (For XP-8xx8-CE6 PAC only)

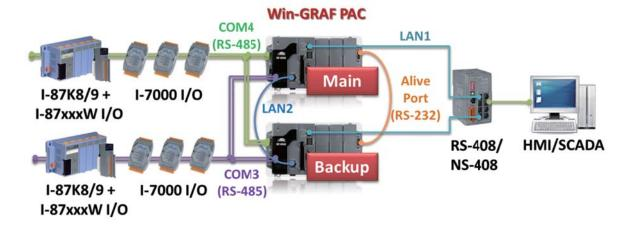






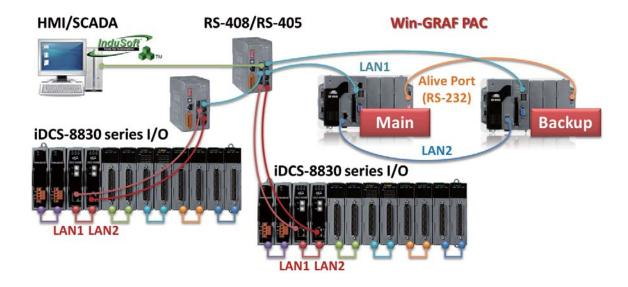
Redundant System - Only CPU is Redundant

Only CPU is Redundant



Redundant System - Both CPU and I/O Modules are Redundant

Both CPU and I/O Modules are Redundant





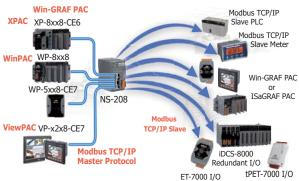
Applications -

Modbus Master Ports

Modbus RTU/ASCII Master



Modbus TCP/UDP Master



Win-GRAF XPAC support max. 200 devices. Win-GRAF WinPAC & ViewPAC support max. 32 devices.

On Line Change

• Replace the current running project to a new modified one without stopping the project •



Modbus RTU/TCP Slave Ports



Support VS 2008 Development

 The Win-GRAF PACs support to use VS 2008 (VB.net, C#) to develop user own HMI and data management programs, and can exchange variables with the Win-GRAF control programs.

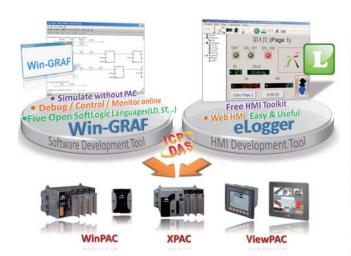


DCON Remote I/O

Data Binding



eLogger HMI



Schedule Control

SCHEDULE CONTROL



Intelligent Win-GRAF 3G Solution

- Only the WG-Communication Server (behavior like a Cloud Server) needs a public IP (Support Domain Name). Other PACs and PCs that connect to this Server no need a public IP.
- The user can monitor the remote PAC by using a 3G wireless network or an intranet.
- The user can use the Win-GRAF Workbench to connect to a remote PAC to debug/update the Win-GRAF program or update the Win-GRAF PAC Driver.
- The PAC can actively send a Log File to a PC (WG-Communication-Server).

Win-GRAF Win-GRAF Win-GRAF Win-GRAF Win-GRAF Win-GRAF Win-GRAF PAC Ethernet Win-GRAF PAC Win-GRAF PAC Win-GRAF PAC Ethernet Win-GRAF PAC AGRICULTURE Win-GRAF PAC + 3G Router + SIM card

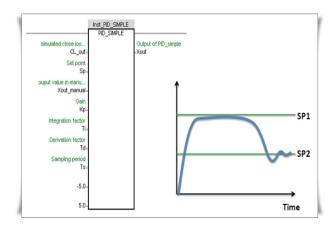
Create Your Own Functions and Function Blocks

 For some reason (like business protection, integration with your own product protocol, and etc.), you can develop your own functions and function blocks by VS 2008. Then, you can use these functions and function blocks in the Win-GRAF project.



PID Control

• Can Control more than 200 PID in one PAC.





Specifications ______

Madala		VD 0040 05/	VD 0240 CE/	VD 0740 CE/		
Models		XP-8048-CE6	XP-8348-CE6	XP-8748-CE6		
System Software			Windows CF (0 D2 Core			
OS Not Comment Francisco		Windows CE 6.0 R3 Core				
.Net Compact Framework		3.5				
Embedded Service		FTP Server, ASP (Java Script, VB Script), SQL Compact Edition 3.5				
SDK Provided		DII for Visual Studio .Net 2005/2008				
Multilangua	ge Support	English, German, French, Spanish, Russian, Italian, Czech, Japanese, Korean, Simplified Chinese, Traditional Chinese				
Developm	ent Software					
Win-GRAF Software	Win-GRAF		IEC 61131-3 standard.			
	Languages	LD, ST, FBD, SFC & IL; Support eLogger HMI: WP-8xx8, WP-5xx8-CE7, WP-8xx8-CE7, WP-9xx8-CE7, XP-8xx8-CE6 and VP-x2x8-CE7 PAC				
	Max. Code Size	2 MB				
	Scan Time	3 ~ 15 ms for normal program; 15 ~ 50 ms for complex or large program				
Non-Win-GF		Options: VS.NET 2008 (VB.NET, C#.NET, C)				
CPU Modu	le					
CPU		LX800, 500 MHz				
System Mer		512 MB DDR SDRAM				
Dual Batter	y Backup SRAM	512 KB (for retaining variables)				
Flash		4 GB				
EEPROM		16 KB				
CF Card		4 GB (support up to 32 GB)				
RTC (Real T	ime Clock)	Display seconds, minutes, hours, date, day of the week, month, year				
Programma	ble LED Indicator	-				
64-bit Hard	ware Serial Number	Yes, for Software Copy Protection				
Dual Watch	dog Timers	Yes				
Rotary Swit	ch	Yes (0 ~ 9)				
DIP Switch		- Yes (8 bits)				
Audio			-			
VGA & Cor	nmunication Ports					
VGA		Yes (Resolution: 1024 x 768, 800 x 600, 640 x480)				
Ethernet		RJ-45 x 2, 10/100 Base-TX (Auto-negotiating, Auto MDI/MDI-X, LED indicators).				
USB 2.0			2			
COM 1		RS-232 (RxD, TxD and GND); Internal communication with the high profile I-87K series modules in slots				
COM 2		RS-232 (RxD, TxD and GND); non-isolated				
COM 3		RS-485 (Data+, Data-) with internal self-tuner ASIC; 3000 VDC isolated				
COM 4		RS-232/RS-485 (RxD, TxD, CTS, RTS and GND for RS-232, Data+ and Data- for RS-485); non-isolated				
COM 5		RS-232 (RxD, TxD, CTS, RTS, DSR, DTR, CD, RI and GND); non-isolated				
I/O Expansion Slots			2	7		
Number of :	Slots	0 Note: Fo	3 or High Profile I-8K and I-87K Moo	dules Only		
Mechanica	il					
Dimensions	(W x L x H)	137 x 132 x 125 (mm)	231 x 132 x 125 (mm)	355 x 132 x 125 (mm)		
Installation		DIN-Rail or Wall Mounting				
Environme	ental					
Operating Temperature		-25 ~ +75°C				
Storage Temperature		-30 ~ +80°C				
Ambient Relative Humidity		10 ~ 90% RH (non-condensing)				
Power						
Input Range		+10 ~ +30 VDC				
Isolation		1 kV				
Redundant Power Inputs		Yes, with one power relay (1 A @ 24 VDC) for alarm				
Capacity		15 W	35 W	35 W		
Consumption		14.4 W	14.4 W	16.8 W		
		1	I .	1		


Win-GRAF Specifications _____

win-GRAF Specifications					
Protocols (Note that certain protocols require optional devices)					
NET ID	1~255, for Modbus TCP/RTU Slave, user-assigned				
Modbus TCP Master	A max. of 200 IP links to access/control the devices supporting Standard Modbus TCP Slave protocol.				
Modbus RTU/ASCII Master	A max. of 32 ports: COM1 ~ 33 to connect other Modbus Slave devices (Like M-7000). Recommend connecting no more than 32 devices in each port for better scan rate. (*)				
Modbus RTU Slave	A max. of 16 ports: COM1 ~ 33 for connecting SCADA/HMI/OPC Server. (*)				
Modbus TCP Slave	Two Ethernet ports (LAN1 & LAN2) support up to 64 connections. If the PAC uses 1 connection to connect each PC/HMI, it can connect up to 64 PCs/HMIs; If the PAC uses 2 connections to connect each PC/HMI, it can connect up to 32 PCs/HMIs; If one of the Ethernet port malfunctions, the other one can still be used to connect the PC/HMI.				
User-defined Protocol	Custom protocols can be applied at COM1~33 by using Serial communication functions or function blocks. (*)				
DCON Remote I/O	A max. of 16 RS-485 ports: COM1 ~ 33. Each port can connect max. 50 nos I-7000 series modules or 50 nos I-87xxxW I/O modules in expansion units (I-87K4, I-87K8, I-87K9, RU-87P8, RU-87P4). Recommend connecting no more than 32 modules in each port for better scan rate.				
Local I/O Modules	Supports only high profile I/O modules. Slot 1~7 supports I-8xxxW parallel I/O modules and I-87xxxW serial I/O modules. (Refer Optional I/O List)				
App Protection	Using the unique 64-bit (8 bytes) PAC serial number to generate a protection password by your own algorithm to protect your Win-GRAF application. Then, if someone intend to copy your application in the PAC to another new PAC with the same PAC model, this application will not work properly in that new PAC.				
Redundancy	2 XP-8xx8-CE6 can set a redundant system, when one is damaged or crashes, the other can still take up and continue the work. The system offers 3-line communication redundancy, LAN1, LAN2 and Alive Port (COM5), as long as one of the three communication lines still connects normally, this redundant system car normally control the process. The redundant system provides a public IP address that allows SCADA/HMI software to access it without needing to determine which one is the Active IP.				
Data Binding	Exchange data between ICP DAS Win-GRAF PAC via Ethernet ports (LAN1 and LAN2). The data transmission is event triggered. It is much efficient than polling way. Beside, user can setup the Redundant Binding in two ethernet ports by Software, then if one Ethernet port fail, it can switch to use the other port				
On Line Change	For application field that not allowed to stop the Win-GRAF program and wish to run a new program modified a little from the original program.				
Modbus RTU I/O	When software enables Modbus RTU Master function, the PAC can connect ICP DAS M-7000 and tM series and LC series I/O modules which support Modbus RTU protocol.				
Modbus TCP I/O	When software enable Modbus TCP Master function, the PAC can connect ET-7000, I-8KE4/8-MTCP and tPET/tET series I/O modules of ICP DAS which support Modbus TCP protocol.				
Hart Master	Support I-87H17W modules in slot 1 to 7 to communicate with other HART devices.				
Schedule Control	Supports the "Schedule-Control Utility" (free) to implement schedule control. Each PAC can control max. 10 Targets (devices) with different schedule settings in each day / holiday / special day / season / year.				
Retain Variables	Built-in the fast retain memory that can retain up to 12,000 Win-GRAF variables.				
File Access & Data Log	The Win-GRAF supports file operation functions to read/write files in the PAC's micro_SD or flash memory to do data log or file access.				
eLogger HMI	Support to run HMI program (developed by the eLogger) together with the Win-GRAF logic-control program in the same PAC.				
Optional I/O List (Refer	to http://www.icpdas.com/root/product/solutions/remote_io/rs-485/i-8k_i-87k/i-8k_i-87k_selection.html#a)				
Digital Input (DI)	1-8040W, 1-8040PW, 1-8046W, 1-8051W, 1-8052W, 1-8053W, 1-8053PW, 1-87040W, 1-87040PW, 1-87046W,				
Digital Input/Output (DIO)	I-8042W, I-8050W, I-8054W, I-8055W, I-87042W, I-87054W, I-87055W				
Digital Output (DO)	I-8037W, I-8041W, I-8041AW, I-8056W, I-8057W, I-87037W, I-87041W, I-87057W, I-87057PW				
Relay Output	I-8060W, I-8063W, I-8064W, I-8068W, I-8069W, I-87061W, I-87061PW, I-87063W, I-87064W, I-87065W, I-87066W, I-87068W, I-87068W-2A, I-87069W, I-87069PW				
AC Input	I-8058W, I-87053W-AC1, I-87058W, I-87059W				
Analog Input (AI)	I-8017DW, I-8017HW, I-8017HCW, I-87017W, I-87017RW, I-87017RCW, I-87017DW, I-87017W-A5, I-87017ZW, I-87018W, I-87018RW, I-87018PW, I-87018ZW, I-87019PW, I-87019RW, I-87019ZW				
Analog Output (AO)	I-8024W, I-87024CW, I-87024UW, I-87024DW, I-87024RW, I-87024W, I-87028CW, I-87028UW, I-87028VW-20V				
Multifunction (DIO, AIO)	I-87026W				
Temperature Input	T/C: I-87018W, I-87018RW, I-87018PW, I-87018ZW, I-87019PW, I-87019RW, I-87019ZW Thermister: I-87005W; RTD: I-87013W, I-87015W, I-87015PW				
Strain Gauge	I-87016W				
Counter/Frequency Input	I-8084W, I-87082W, I-87084W				
Encoder Input	I-8093W				
PWM Output	I-8088W				
HART	I-87H17W				
GPS	GPS-721				
Communication Module	I-8112iW, I-8114W, I-8114iW, I-8142iW, I-8144iW				
Temperature & Humidity DL-100T485, DL-100T485-W, DL-100T485P, DL-100T485P-W (DCON Protocol) DL-100TM485, DL-100TM485-W, DL-100TM485P, DL-100TM485P-W (Modbus RTU Protocol)					
* Note: The COM6 ~ CO	M33 ports are located in the expansion boards if they are installed in slot $1\sim7$ of XP-8xx8-CE6.				

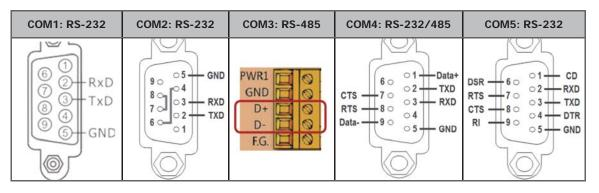
- * Note: The COM6 ~ COM33 ports are located in the expansion boards if they are installed in slot 1~7 of XP-8xx8-CE6.
 * Only XP-8048-CE6 has COM1.
 * ICP DAS recommends using NS-205/208 or RS-405/408 (Ring Switch) Industrial Ethernet Switches.



Appearance _



Pin Assignment _



Note: Only XP-8048-CE6 has the above COM1 Port.

Ordering Information ______

XP-8048-CE6 CR	0 I/O slot WinCE 6.0 Based Win-GRAF XPAC (OS: Multi-Language version) (RoHS)
XP-8348-CE6 CR	3 I/O slots WinCE 6.0 Based Win-GRAF XPAC (OS: Multi-Language version) (RoHS)
XP-8748-CE6 CR	7 I/O slots WinCE 6.0 Based Win-GRAF XPAC (OS: Multi-Language version) (RoHS)
XPCE6-GUP-18000	Upgrade XP-8x41-CE6 to XP-8x48-CE6 to support Win-GRAF.

Software and Accessories ______

Win-GRAF Development Software				
Win-GRAF Workbench	Win-GRAF Workbench Software (Large I/O Tags) with one USB Dongle			
Accessories				
DP-660	24 VDC/2.5 A, 60 W and 5 VDC/0.5 A, 2.5 W Power Supply with DIN-Rail Mounting			
DP-1200 CR	24 VDC/5.0 A, 120 W Power Supply with DIN-Rail Mounting (RoHS)			
MDR-60-24 CR	24 VDC/2.5 A, 60 W Power Supply with DIN-Rail Mounting (RoHS)			
NS-205 CR / NS-208 CR	5-port / 8-port Unmanaged Industrial 10/100 Ethernet Switch with Plastic Case (RoHS)			
RS-405 CR / RS-408 CR	5-port / 8-port Real-time Redundant Ring Switch (RoHS)			
TPM-4100/TP-4100	10.4" (800 x 600) resistive touch panel monitor with RS-232 or USB interface			