Classification	RS-485 Commu	unication I	FAQ			No.	1-001-01
Author	Hans	Version	1.0.0	Date	2014/04/10	Page	1/3

## How to troubleshoot communication problems on RS-485 network?

Applies to:

,,,,,,,,,,,,,,,,,,,,,,,,,,,,,,,,,,,,,,,	C3 10.		
	Platform	Module	Converter
	PC, NB, HMI,and other	I-7K,M-7K,,I-87K,87Pn and	Other brand converter
	master devices	other RS-485 remote I/O	
		modules/units	(Not ICP DAS converter)

ICPDAS Remote I/O Modules/Units list:

http://www.icpdas.com/root/product/solutions/remote io/remote io products.html

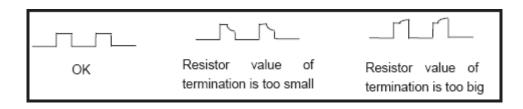
## Problem phenomenon:

- **1.** Communication failed with remote I/O modules/units.
- 2. Using the other brand RS-485 converter (not ICP DAS converter).

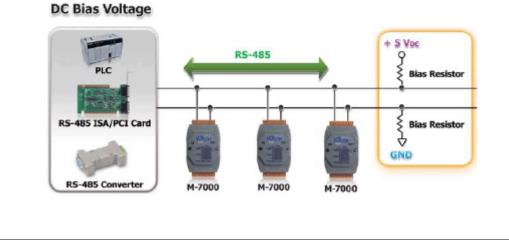
become unstable as below. It will cause communication problems.

**3.** Users' tools or programs sometimes meet communication problem such as failed to read data or timeout error.

ICP DAS Remote I/O modules/units need pull high and pull low resistors for stable signal on the RS-485 network. If the impendence does not match with requirement, the signal on RS-485 may



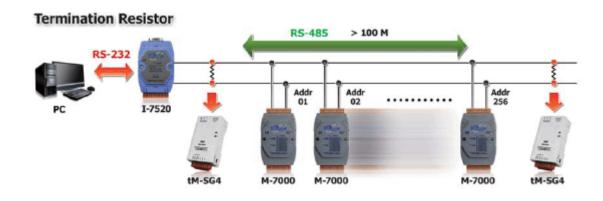
Below are some suggestions to solve the problem:



ICP DAS Co., Ltd. Technical document

Classification	RS-485 Commu	unication F	FAQ			No.	1-001-01
Author	Hans	Version	1.0.0	Date	2014/04/10	Page	2/3

- Use ICP DAS converter: ICP DAS converter comes with pull high and pull low resistors. It can stable the communication signal on RS-485 network. For more detailed information, please refer to <u>http://www.icpdas.com/root/product/solutions/industrial\_communication/industrial\_communic</u> ation\_products.html#Converter
- 2. Add pull high and pull low resistors: Users can add pull high and pull low resistors on RS-485 network for stable communication signal
- 3. Add tM-SG4: tM-SG4 comes with pull high and pull low resistors. It also can stable communication signal on RS-485 network. For more detailed information, please go to <u>http://www.icpdas.com/root/product/solutions/signal\_conditioning\_modules/sg-700/tm-sg4.html</u>



	rsion 1.0	0.0 Da	ate 2014	4/04/10	Page	3/3
·	<u>.</u>					
Date	Desci	ription				
2014/04/10	First re	eleased				
						· · · · · · · · · · · · · · · · · · ·