DL-300 Series Quick Start


For DL-301/DL-302/DL-303

What's in the shipping box?

Jan. 2018 Version 1.2.2







DL-300 Logger

Software Utility CD

Quick Start

Technical Support

- User Manual and Utilities
 CD:\Napdos\lloT\DL-300\
- Product Website

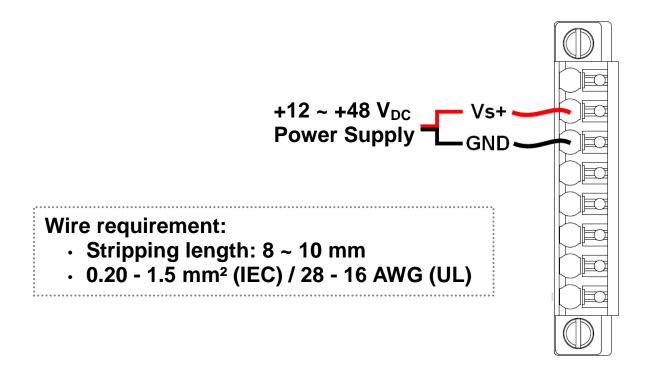
http://www.icpdas.com/root/product/solutions/remote_io/rs-4 85/dl_series/dl-300.html

• E-mail

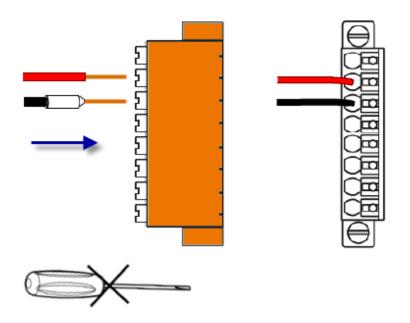
service@icpdas.com

Connecting the Power Supply

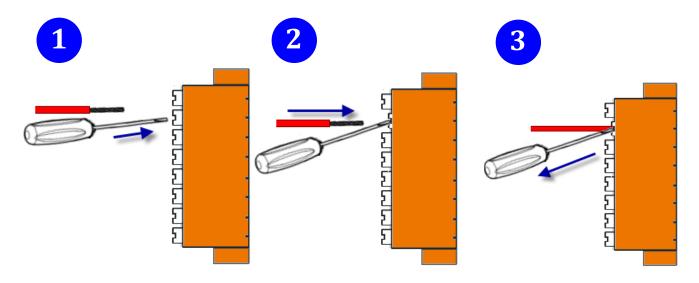
The DL-300 logger can be powered by either a PoE switch or a +12 ~ +48 V power supply as below:



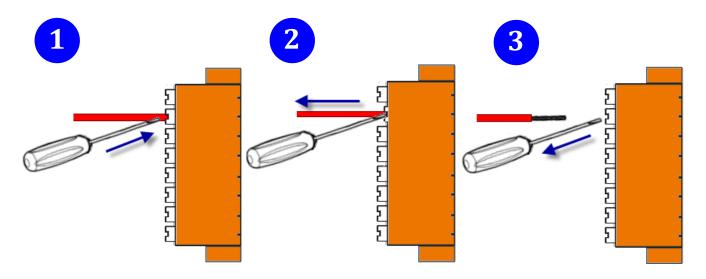
> Push In (Solid Wire or Wire with wire-end ferrule)



> Flexible Wire

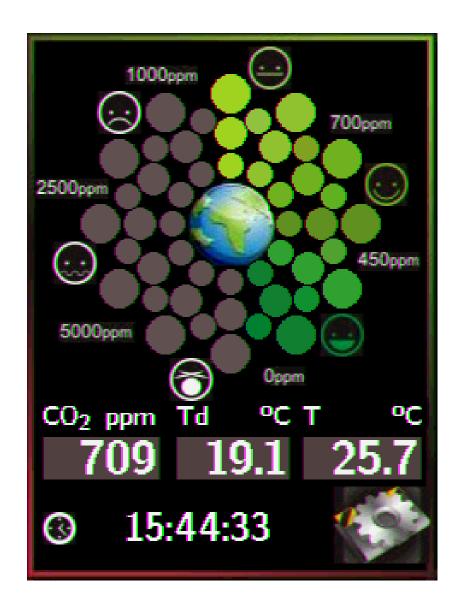


> Push and Release



2

Powering-on the DL-300 logger



NOTE:

To increase the lifetime of the LCD screen, the default screen saver time is changed to 30 seconds, i.e. the LCD screen will be turned off when it is not touched for more than 30 seconds, for the shipment after Jan 5 2018.