NSM-208PSE-M12

EN50155 8-port M12 Unmanaged PoE Ethernet Switch

NSM-208-M12

EN50155 8-port M12 Unmanaged Ethernet Switch



Features:

- Each port supports both 10/100 Mbps speed auto negotiation
- PoE ports with Power Sourcing Equipment (PSE) operation (NSM-208PSE-M12)
- Over-temperature, over-current and over/under-voltage detection (NSM-208PSE-M12)
- 8-port 10/100 Mbps M12 type connector with IP40 protection
- Full duplex IEEE 802.3x, auto MDI/MDI-X connection and half duplex backpressure flow control
- EN50155/50121-3-2/50121-4, and NEMA TS2 compliant
- Automatic MDI/MDI-X crossover for plug-and-play
- Auto-detection of PD (powered devices) and automatic power management (NSM-208PSE-M12)
- Supports operating temperatures from -40 °C ~ +75 °C

Specifications:

Models	NSM-208PSE-M12	NSM-208-M12	
Technology			
Standards	IEEE 802.3, 802.3u, 802.3x ,802.3af (Power liee 802.3, 802.3u, 802.3x over Ethernet),		
Processing Type	Store & forward		
MAC Addresses	1024		
Memory Bandwidth	3.2 Gbps		
Frame buffer memory	512 Kbit		
Flow Control	IEEE802.3x flow control, back pressure flow control		
Interface			
LED Indicators	Power, Link/Act , Power Device is detected Power, Link/Act		
Ethernet Isolation	1500 Vrms 1 minute		
Connector	Female 4-pin shielded M12 D-coding connector		
Cable	Fast Ethernet: Ethernet CAT5e (TIA 568B:2001)		
Power Input			
Input Voltage Range	+46 ~ +53 VDC for PoE output	+12 ~ +53 VDC	
Power consumption	0.12 A@ 48 VDC without PD loading; 3.0 A@ 48 VDC with PD full loading	0.12 A@ 48 VDC	
Protection	Power reverse polarity protection		
Connector	Male 5-pin shielded M12 A-coding connector		
PoE Output			
PoE Compliance	100% IEEE 802.3af compliant		
PoE Classification	PSE (Power Sourcing Equipment)		
PoE Voltage	+46 ~ +48 VDC depending on power input		
PoE Power	Up to 15.4 watts per channel		
Mechanical			
Case	Metal with IP40		
Dimensions	190 mm x 56 mm x 100 mm (W x L x H)		
Installation	Wall mounting		

Environmental	
Operating Temperature	-40 ~ +75°C
Storage Temperature	-40 ~ +85°C
Ambient Relative Humidity	10% ~ 90% HR non-condensing

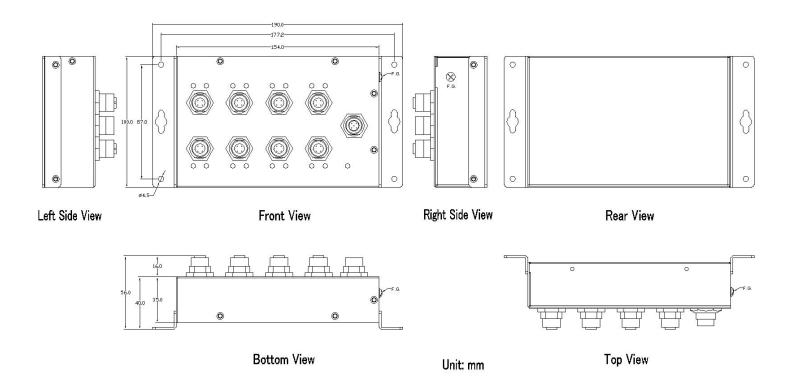
NSM-208PSE-M12 LED Indicator Functions:

LED	Color	Description
Power	Red On	Power is On
	Red Off	Power is Off
Port1~8	Yellow On	Power Device is detected
	Green On	Link/Act

NSM-208-M12 LED Indicator Functions:

LED	Color	Description
Power	Red On	Power is On
	Red Off	Power is Off
Port1~8	Green On	Link/Act

Dimensions for NSM-208PSE-M12/NSM-208-M12:



Pin Function For Power input:

External power supply is connected using the M12 A-coding:

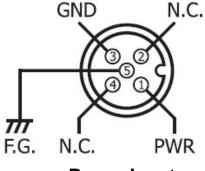
PWR (Power): Power input (+12 ~ +53 VDC for NSM-208-M12; +46 ~ +53 VDC for

NSM-208PSE-M12) and should be connected to the power supply (+)

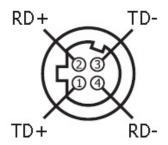
GND: Ground and should be connected to the power supply (-)

F.G.: F.G. stands for Frame Ground (protective ground). It is optional. If you use this pin, it can reduce EMI radiation; improve EMI performance and ESD protection.

Pin Function For PoE and Ethernet:



RD+/V- TD-/V+
TD+/V+ RD-/V-




Power Input

PoE/Ethernet (NSM-208PSE-M12)

Ethernet (NSM-208-M12)

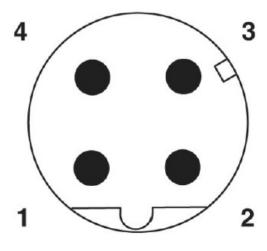
How to connect M12 connector to RJ-45 cable?

Circuit diagram



Contact assignment of the M12 and RJ45 plug

Schematic diagram



Pin assignment M12 male connector, 4-pos., D-coded, male side

