Classification	Win-GRAF Eng						
Author	Eva Li	Version	1.0.0	Date	Oct. 2015	Page	1/3

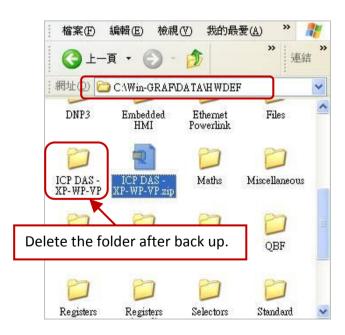
## How to Update the Win-GRAF Library or Driver?

## 1.1. Update Win-GRAF Libraries

Users can download the latest version of Win-GRAF libraries (Win-GRAF Lib, e.g., "win-graf-lib-x.xx.zip") on http://www.icpdas.com/root/product/solutions/softplc based on pac/win-graf/download/win-graf-driver.html.

The Win-GRAF Libraries (Including Function, Function Block and I/O Board definitions) are saved in the folder of "ICP DAS - XP-WP-VP" under the directory of "C:\Win-GRAF\DATA\HWDEF". In some situations, you need to upgrade the Win-GRAF Libraries to the new version for supporting more Functions or new I/O Board. Please follow the steps below:

- 1. First, close all Win-GRAF Workbench windows.
- 2. Compress the original "ICP DAS XP-WP-VP" folder and back it up to the other directory (e.g., D:\temp\xxx.zip), and then delete the folder.
- 3. Copy the new "ICP DAS XP-WP-VP" folder into the directory "C:\Win-GRAF\DATA\HWDEF", and execute the Win-GRAF Workbench again.



## 1.2. Check the Version of the Win-GRAF Library

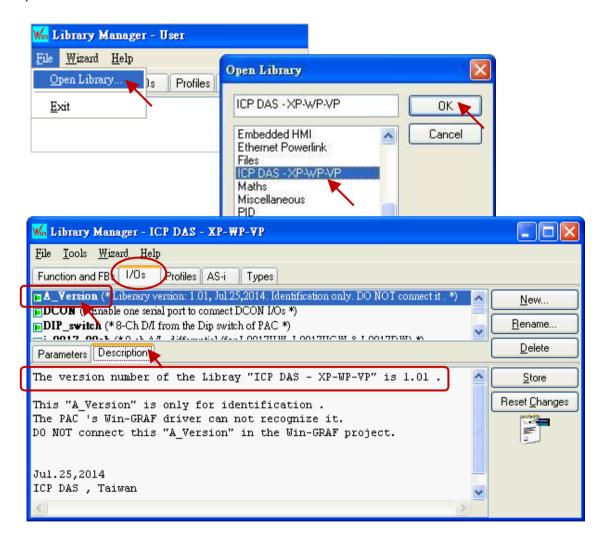
After updating, you can check the version No. of the Win-GRAF library. Moreover, users can look up all descriptions for Functions, Function Blocks and I/O Boards here.

Classification	Win-GRAF Engl						
Author	Eva Li	Version	1.0.0	Date	Oct. 2015	Page	2/3

1. To begin this, click the Start button and click "All Programs" > "Win-GRAF" > "Libraries" > "OEM".



- 2. In the "Library Manager" window, click the menu bar "File" > "Open Library", select the "ICP DAS XP-WP-VP", and click "OK".
- 3. Click "A\_Version" in the "I/Os" tab, and then click "Description" to see the version number (e.g., "1.01").



**Note:** Users can choose the needed function, function block or I/O board within the tab to view descriptions.

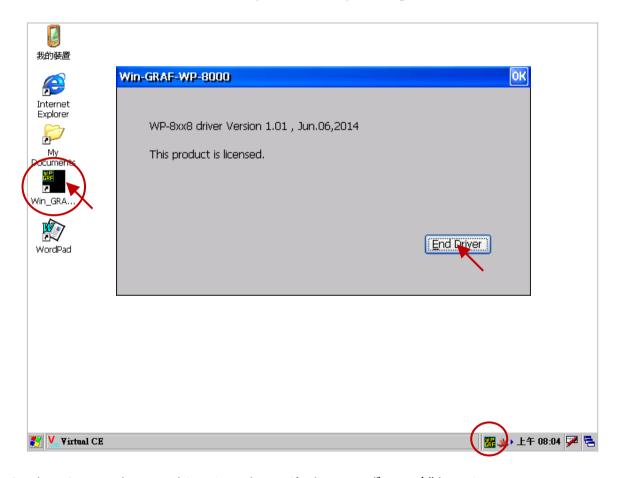
Classification	Win-GRAF English FAQ-002						
Author	Eva Li	Version	1.0.0	Date	Oct. 2015	Page	3 / 3

## 1.3. Update the Win-GRAF Driver

For updating add-on functions, I/O boards or other purposes, ICP DAS will release a new version of Win-GRAF drivers in the future. Users can get the latest driver on the website (<a href="http://www.icpdas.com/root/product/solutions/softplc">http://www.icpdas.com/root/product/solutions/softplc</a> based on pac/win-graf/download/win-graf-driver.html), and follow the steps below to upgrade the new driver into the PAC.

Note: The Win-GRAF Driver of the XPAC (XP-8xx8-CE6), WinPAC (WP-8xx8, WP-5xx8) and ViewPAC (VP-22x8-CE7, VP-42x8-CE7) will be placed in the directory "\System Disk\Win-GRAF\" inside the PAC.

1. On the desktop of a PAC (use WP-8xx8 in this example), double click on the "Win-GRAF\_WP\_8000" icon and then click "End Driver" to stop the currently running driver.



- 2. On the PC, copy the new driver into the PAC's directory "\Temp\" by using FTP.
- 3. On the PAC, copy the new driver from "\Temp\" into "\the System\_Disk\Win-GRAF\" directory to replace the old one, and then reboot the PAC.



ICP DAS Co., Ltd. Technical Document